



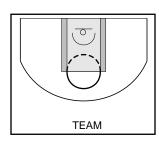


- 80

- 60 - 40

- 20

#	Name	G	MIN	FGM	FGA	FG%	2PM	2PA	2P%	3PM	3PA	3P%	FTM	FTA	FT%	OREB	DREB	REB	AST	STL	BLK	DEF	то	PF	CHG	PM	PTS
2	Sam	1	0	0	0	.000	0	0	.000	0	0	.000	0	2	.000	0	0	0	0	0	0	0	0	1	0	0	0
3	Brennan	0	0	0	0	.000	0	0	.000	0	0	.000	0	0	.000	0	0	0	0	0	0	0	0	0	0	0	0
4	Jarren	1	0	5	5	1.000	5	5	1.000	0	0	.000	1	1	1.000	0	0	0	0	0	0	0	0	2	0	0	11
5	Arbin	1	0	7	7	1.000	3	3	1.000	4	4	1.000	0	0	.000	0	0	0	0	0	0	0	0	0	0	0	18
6	Andre	1	0	11	11	1.000	11	11	1.000	0	0	.000	1	1	1.000	0	0	0	0	0	0	0	0	0	0	0	23
9	Joseph	1	0	3	3	1.000	3	3	1.000	0	0	.000	0	0	.000	0	0	0	0	0	0	0	0	0	0	0	6
10	Joni	0	0	0	0	.000	0	0	.000	0	0	.000	0	0	.000	0	0	0	0	0	0	0	0	0	0	0	0
14	Zoilo	1	0	1	1	1.000	1	1	1.000	0	0	.000	0	1	.000	0	0	0	0	0	0	0	0	2	0	0	2
15	Ned	1	0	1	1	1.000	1	1	1.000	0	0	.000	0	0	.000	0	0	0	0	0	0	0	0	0	0	0	2
18	Kevin	1	0	1	1	1.000	1	1	1.000	0	0	.000	2	5	.400	0	0	0	0	0	0	0	0	0	0	0	4
20	Juelian	0	0	0	0	.000	0	0	.000	0	0	.000	0	0	.000	0	0	0	0	0	0	0	0	0	0	0	0
38	Luc TEAM	0	0	0	0	.000 .000	0	0	.000 .000	0	0	.000 .000	0	0	.000 .000	0	0	0	0	0	0	0	0	0	0	0	0
	TOTALS	1	60	29	29	1.000	25	25	1.000	4	4	1.000	4	10	.000	0	0	0	0	0	0	0	0	5	0	21	66
	101/120	•			20	1.000	20	20		-	-		-	10			Ů	Ű	Ŭ	Ŭ	v	Ŭ	•	Ů	, in the second		00
	Sam					Brenna	an				Jarren					rbin				Andre	e				Jos	eph	
	Joni				Ned				Kevin					Juelian				Luc									



#

Name

Drive

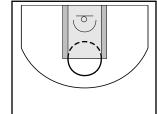
Lebrons

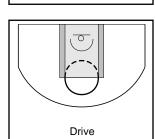
TEAM

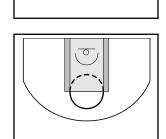
TOTALS

G MIN

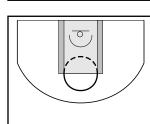
ר	Fligh	t							A Team Teight			T 66 45	1 204 A Te Team Flig	am ght 						- 80 - 60 - 40 - 20		Ĩ	
	FGM	FGA	FG%	2PM	2PA	2P%	3PM	3PA	3P%	FTM	FTA	FT%	OREB	DREB	REB	AST	STL	BLK	DEF	то	PF	CHG	ĺ
	0	0	.000	0	0	.000	0	0	.000	2	3	.667	0	0	0	0	0	0	0	0	1	0	ĺ
	0	0	.000	0	0	.000	0	0	.000	0	0	.000	0	0	0	0	0	0	0	0	1	0	
	4	4	1.000	4	4	1.000	0	0	.000	1	1	1.000	0	0	0	0	0	0	0	0	1	0	l
	7	7	1.000	6	6	1.000	1	1	1.000	0	0	.000	0	0	0	0	0	0	0	0	3	0	
	2	2	1.000	0	0	.000	2	2	1.000	0	0	.000	0	0	0	0	0	0	0	0	4	0	
	1	1	1.000	1	1	1.000	0	0	.000	0	0	.000	0	0	0	0	0	0	0	0	0	0	
	2	2	1.000	1	1	1.000	1	1	1.000	0	0	.000	0	0	0	0	0	0	0	0	0	0	
	0	0	.000	0	0	.000	0	0	.000	0	0	.000	0	0	0	0	0	0	0	0	0	0	
	0	0	.000	0	0	.000	0	0	.000	0	0	.000	0	0	0	0	0	0	0	0	0	0	
	0	0	.000	0	0	.000	0	0	.000	0	0	.000	0	0	0	0	0	0	0	0	0	0	
	0	0	.000	0	0	.000	0	0	.000	0	0	.000	0	0	0	0	0	0	0	0	0	0	
	3	3	1.000	3	3	1.000	0	0	.000	0	0	.000	0	0	0	0	0	0	0	0	3	0	
	0 19	0 19	.000 1.000	0 15	0 15	.000	0 4	0 4	.000	0 3	0	.000 .750	0	0	0	0	0	0	0	0	0 13	0	
	19	19	1.000	13	13	1.000	4	4	1.000	3	4	.750	0	0	0	U	U	0	U	U	13	0	L
				ý			ļ						·,					, , ,					

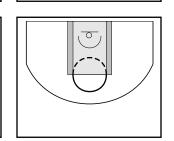


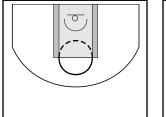


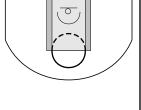


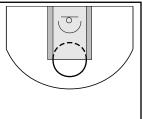
Lebrons

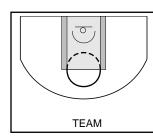
















PM

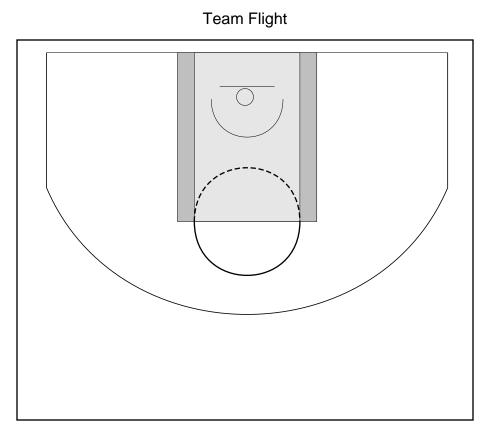
-21

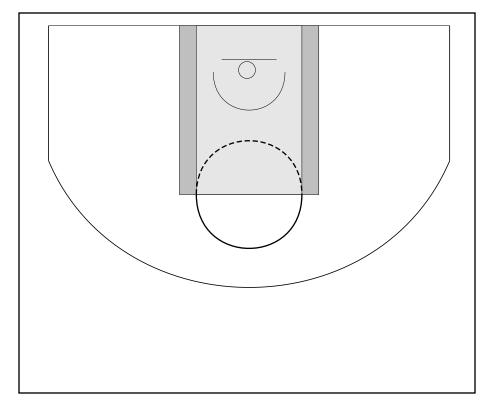
PTS

Game Summary Compariso								
Statistic	204 A Team	Team Flight						
Points	66	45						
Field Goals	29 / 29	19 / 19						
2 Point	25 / 25	15 / 15						
3 Point	4 / 4	4 / 4						
Free Throws	4 / 10	3 / 4						
Assists	0	0						
Rebounds	0	0						
Offensive	0	0						
Defensive	0	0						
Blocks	0	0						
Steals	0	0						
Deflections	0	0						
Turnovers	0	0						
Charges Taken	0	0						
Personal Fouls	5	13						

Game Summary Comparison

204 A Team





204 A Team Fouls

Period	Clock	Player	Foul
1st Period	11:48	#2 Sam	Adjustment (Added)
1st Period	11:42	#4 Jarren	Adjustment (Added)
1st Period	11:41	#4 Jarren	Adjustment (Added)
1st Period	11:29	#14 Zoilo	Adjustment (Added)
1st Period	11:27	#14 Zoilo	Adjustment (Added)

Team Flight Fouls

Period	Clock	Player	Foul
1st Period	14:38	#2	Adjustment (Added)
1st Period	14:05	#9	Adjustment (Added)
1st Period	14:05	#9	Adjustment (Added)
1st Period	14:04	#9	Adjustment (Added)
1st Period	14:04	#9	Adjustment (Added)
1st Period	13:39	#52	Adjustment (Added)
1st Period	13:39	#52	Adjustment (Added)
1st Period	13:39	#52	Adjustment (Added)
1st Period	13:02	#3	Adjustment (Added)
1st Period	12:45	#0	Adjustment (Added)
1st Period	12:31	#7	Adjustment (Added)
1st Period	12:30	#7	Adjustment (Added)
1st Period	12:30	#7	Adjustment (Added)